

Advanced Silicone Materials for Electric Vehicle Electronics

IMAGINE

Improved Thermal Management, Reliability and Cost-Effectiveness for Electric Vehicle Electronics







MAGNE


Designs for the Future ... Today

The market for plug-in hybrid and battery-powered electric vehicles (xEV) has the potential to grow exponentially in the coming years. But realizing that potential will depend on a number of factors, including the industry's ability to meet consumer expectations for performance and value.

This will challenge battery makers to design for the large-volume production of lithium battery packs that are smaller, lighter and less expensive. These higher-energydensity packs will be capable of delivering more power, longer, through better thermal control.

Manufacturers and designers of other xEV components – including battery management systems, power control units, DC/DC converters and electric motors – face many of the same thermal management, assembly and protection challenges.

Dow Corning can help, with an extensive portfolio of proven, innovative and emerging silicone technologies for xEV electronics.



AC/DC Charger



Inverter/Converter






Motor/Generator

Electric Compressor for Air Conditioner



Battery Module



DC/DC Converter



Sheath Heater



PTC Heater



Battery Management System (BMS)

SILICONE ADVANTAGES

The properties that have enabled silicone materials from Dow Corning to excel in a wide range of electronics and automotive applications could prove invaluable in helping you address challenges associated with designing and producing large volumes of lithium battery systems and other components for the electric vehicles of tomorrow:

- Very low thermal resistance
- Flow, wetting, adhesion and cure properties that can help speed and simplify processing
- Excellent thermal stability wide operating temperature range
- Reliable performance under harsh conditions resistance to thermal shock, oxidation, moisture and chemicals
- Excellent electrical insulation (dielectric strength)
- Excellent stress relief

Enabling & Problem-Solving Silicone Materials

Silicone is an amazingly versatile material that can be produced in many forms. Dow Corning is a silicone pioneer and a global leader in engineering silicones to meet specific performance and processing requirements.

FOR THERMAL MANAGEMENT

Thermally conductive silicone materials from Dow Corning have properties that can help you reduce operating temperatures and extend the life and performance of batteries and other electric vehicle electronic components.

Dow Corning offers a wide range of thermal interface materials with the potential for creating effective, efficient designs and assembly applications. Examples of leading technologies include:

- Thermally conductive silicone adhesives for coupling the battery pack to the heat sink; also may be appropriate for use within or between cells
- Noncuring thermally conductive silicone compounds, with a possible applied temperature range of -40 to 150°C, for conducting heat from the battery cells to the heat sink
- Thermally conductive silicone gels and encapsulants are flowable materials that facilitate high-volume processes in automated production; can be used as an alternative to precured pads to couple cells and modules to heat sinks or as conformable gap-fillers

FOR OTHER CHALLENGES

Dow Corning offers proven and innovative materials to help you meet a wide range of electric vehicle application challenges.

- Silicone gels for potting of electronics in the battery pack's power management system
- Adhesives for a variety of bonding applications, including staking large capacitors for vibration control, extra support for large components on circuit boards, and housing sealing
- **Conformal coatings** for protecting electronic circuit boards in the power management system
- Engineered elastomers for heat-resistant sealing and gasketing





BREAKTHROUGH Technologies

To meet needs for performance, design flexibility and cost control





Dow Corning® EA-7100 Adhesive


A Thermal Radical Cure[™] adhesive for use in the assembly of electronics housings and for attaching connectors, electronic control units or sensors to substrates

Dow Corning[®] EA-7100 Adhesive cures much faster at moderate temperatures than conventional heat-curable silicones, and it may allow you to eliminate some cleaning steps, enabling faster throughput and lower energy costs. Plus, it offers durable adhesion to a broad range of diverse substrates for greater design flexibility. Other quality- and performance-enhancing benefits include adhesion in harsh environments, low void formation, superior anti-corrosion performance and less sensitivity to contamination.

Dow Corning[®] TC-4525 Thermally Conductive Gap Filler

A cost-effective way to manage the rising heat in next-generation electronics designs

Dow Corning[®] TC-4525 Thermally Conductive Gap Filler is a soft and compressible silicone material designed to dissipate heat from electronic devices. This high-performing new silicone technology delivers thermal conductivity of 2.5 W/m.K, greatly improved dispensability and stable performance for more reliable electronics in harsh automotive underhood environments.



xEV Battery Pack THERMAL MANAGEMENT

Product		1 or 2 Part	Color	Thermal Conductivity, W/m.K	Thermal Resistance, °C/W			
S	Dow Corning® TC-4515 Thermally Conductive Gap Filler [†]	In developm	ent: 1.8 W/m.K silico	one gap filler material for	automotive electronics			
3ap Filler	Dow Corning® TC-4525 Thermally Conductive Gap Filler	2 part (1:1 mix ratio)	Part A: White Part B: Blue	2.6	0.42 @ 85 μm 0.73 @ 115 μm 1.23 @ 309 μm			
ve (<i>Dow Corning</i> ® TC-4525 GB Thermally Conductive Gap Filler	Glass bead optic	on (180 micron) for Da	ow Corning® TC-4525 Therr	mally Conductive Gap Filler			
Thermally Co	Dow Corning® TC-4525 CV Thermally Conductive Gap Filler	2 part (1:1 mix ratio)	Part A: White Part B: Blue	2.6	-			
	Dow Corning® TC-4529 Thermally Conductive Gap Filler	1 part	Gray	3.2	0.44 @ 78 μm 0.58 @ 100 μm 1.84 @ 400 μm			
F	Dow Corning® TC-4530 Thermally Conductive Gap Filler [†]			In development	1.84 @ 400 µm			
sives	Dow Corning® TC-2030 Thermally Conductive Adhesive	2 part (1:1 mix ratio)	Gray	2.7	-			
Thermally Conductive Adhesives	Dow Corning® TC-2035 Thermally Conductive Adhesive	2 part (1:1 mix ratio)	Part A: White Part B: Reddish brown	3.3	0.25 @ 50 μm 0.44 @ 100 μm			
y Con	Dow Corning® SE 4485 Thermally Conductive Adhesive	1 part	White	2.8	-			
iermall	Dow Corning® SE 4485 L Thermally Conductive Adhesive	1 part	White	2.2	-			
두	Dow Corning® SE 4486 Thermally Conductive Adhesive	1 part	White	1.6	-			
Thermally Conductive Encapsulants	Dow Corning® TC-4605 Thermally Conductive Encapsulant	2 part (1:1 mix ratio)	Gray	1	-			
Thermally Conductive Fncapsulant	- Dow Corning® TC-4605 HLV Thermally Conductive Encapsulant	2 part (1:1 mix ratio)	Gray	1	-			

⁽¹⁾Tack-free time is the time required for the product to develop a nontacky surface based on adhesion to a polyethylene film.

ASSEMBLY

	Produ	ict	1 or 2 Part	Color	Viscosity, cP	Density, g/cm ³	
		Dow Corning [®] EA-5151 QiC [™] Adhesive ^{(1)†}	1 part	-	60,000 @ 120°C	1.08	
		Dow Corning® 7091 Adhesive/Sealant ⁽²⁾	1 part	Black, white, gray -		1.4	
Adhesives	Dow Corning [®] SE 9168 RTV Adhesive	1 part	Gray	-	Cured: 1.32		
	A	<i>Dow Corning</i> [®] SE 9185 Clear or White Adhesive	1 part	Clear or white	-	Cured: 1.05	
		Dow Corning® EA-1236 Base and Catalyst Special Black Adhesive	2 part; (base-to-catalyst mix ratio by weight: 100 to 14)	Base: White Catalyst: Black	180,000 @ 0.5 s ⁻¹ 160,000 @ 5 s ⁻¹	Base: 1.31 Catalyst: 1.05 Cured: 1.28	
	Silicone Foam	Dow Corning® 3-8209 Silicone Foam ⁽⁵⁾	2 part (1:1 mix ratio)	Part A: Dark gray Part B: Colorless	Part A: 11,000-17,000 Part B: 12,000-17,000	Part A: 1.07 Part B: 1.01 Density: 200-280 (cured @ 23°C and tested after 24 hr)	

⁽¹⁾Developmental product data. *QiC*^{**}: quick-in-connect adhesive. Utilizes silicone technology to achieve instant green strength when dispensed and cures to a strong moisture-cured silicone adhesive. ⁽²⁾Used as formed-in-place gasket (FIPG) material. Mechanical properties: cured 7 days in air at 23°C (73°F) and 50% relative humidity. ⁽³⁾Tack-free time is the time required for the product to develop a nontacky surface based on adhesion to a polyethylene film.

⁽⁴⁾Measured after 7-day cure at room temperature.

⁽⁵⁾Designed to be dispensed and cured directly on parts to form an integrated compression gasket.

Lap Shear	Cure, time/temp.	Viscosity, cP	Density, g/cm ³	Durometer	CTE, ppm/K	Notes
	In develo	opment: 1.8 W/m.K silic	one gap filler mate	erial for automotive elect	ronics	
-	120 min/25°C 20 min/50°C 10 min/80°C	Part A: 207,000 Part B: 193,000 Mixed: 217,000	2.9	55 (Shore 00)	-50 to 80°C: 95 -50 to 150°C: 123	-
	Glass bead op	tion (180 micron) for Do	w Corning® TC-45	25 Thermally Conductiv	e Gap Filler	
-	120 min/25°C 10 min/80°C	Part A: 223,000 Part B: 216,000 Mixed: 217,000	Cured: 2.9	40 (Shore 00) 32 (Asker C)	-	-
-	Noncuring	300,000	3.1	-	-	-
			In development			
Al: 435 psi, 3 MPa, 300 N/cm ²	60 min/130°C	Part A: 250,000 Part B: 200,000 Mixed: 220,000	-	92 (Shore A)	-	-
Al: 381 psi, 2.63 MPa, 263 N/cm ² Cu: 416 psi, 2.87 MPa, 287 N/cm ²	30 min/125°C 10 min/150°C	Part A: 130,000 Part B: 118,000 Mixed: 125,000	Wet: 3	95 (Shore A [JIS Type A]) 45 (Shore D)	-50 to 200°C: 92	-
Glass to glass: 168 psi, 1.2 MPa, 120 N/cm ²	Tack-free time ⁽¹⁾ @ 25°C: 10 min	Fluidity: 54 mm	Cured: 2.9	90 (Shore A [JIS])	-	UL 94 V-0
Glass to glass: 262 psi, 1.8 MPa, 180 N/cm ²	Tack-free time ⁽¹⁾ @ 25°C: 8 min	Fluidity: 47.4 mm	Cured: 2.84	90 (Shore A [JIS])	-	
Glass to glass: 240 psi, 1.65 MPa, 165 N/cm ²	Tack-free time ⁽¹⁾ @ 25°C: 4 min	19,600 Fluidity: 60 mm	Cured: 2.6	81 (Shore A [JIS])	-	
Al: 110 psi	60 min/120°C	Part A: 3,100 Part B: 2,500 Mixed: 2,900	Cured: 1.67	30 (Shore A)	-	UL flammability @ 1.5 mm: 94 V-0
Anodized AI: 220 psi	60 min/120°C	Part A: 1,600 Part B: 1,400 Mixed: 1,900	Cured: 1.67	60 (Shore A)	-	UL flammability @ 1.5 mm: 94 V-0

¹Dow Corning developmental material. The composition, features, benefits and other properties are subject to change. The future availability of this product is not guaranteed. You are responsible to determine the suitability of the Product for your contemplated use. The Product is provided "AS IS" WITH ALL FAULTS, AND WITHOUT WARRANTY OF ANY KIND, EITHER EXPRESS OR IMPLIED, INCLUDING, BUT NOT LIMITED TO, THE IMPLIED WARRANTIES OF MERCHANTABILITY AND FITNESS FOR A PARTICULAR PURPOSE.

Cure, time/temp.	Lap Shear	Durometer	Tensile Strength, MPa	Elongation, %	Notes
Room temperature cure when exposed to moisture in the air	Polycarbonate lap shear adhesion: 1 day: 0.5 MPa 7 days: 1.7 MPa	55-57 (Shore A)	4.5-4.7	>900	Can be used with standard hot-melt dispensing equipment
Room temperature cure when exposed to moisture in the air; tack-free time ⁽³⁾ : 28 min	-	32 (Shore A)	2.5	680	FIPG ⁽²⁾
Room temperature cure when exposed to moisture in the air; tack-free time ⁽³⁾ @ 25°C: 6.5 min	Glass: 275 psi, 1.9 MPa, 189 N/cm ²	44 (Shore A [JIS])	3.69	363	UL 94 V-0
Room temperature cure when exposed to moisture in the air; tack-free time ⁽³⁾ @ 25°C: 8 min	Glass: 120 N/cm ²	31 (Shore A)	3	515	-
Room temperature cure; tack-free time ⁽³⁾ : 10 min	-	36 (Shore A) ⁽⁴⁾	2.2	300	Fast room-temperature cure
Room temperature cure when exposed to moisture in the air; tack-free time ⁽³⁾ @ 25°C: max 10 min	-	45 (Shore 00)	-	-	Compression set @ 50% compression, 22 hr @ 70°C: • Non-post-cured: 32% • Post-cured 1 hr @ 100°C: 4% • Stress-strain characteristics in compression, 50% compression: 74 KPa

¹Dow Corning developmental material. The composition, features, benefits and other properties are subject to change. The future availability of this product is not guaranteed. You are responsible to determine the suitability of the Product for your contemplated use. The Product is provided "AS IS" WITH ALL FAULTS, AND WITHOUT WARRANTY OF ANY KIND, EITHER EXPRESS OR IMPLIED, INCLUDING, BUT NOT LIMITED TO, THE IMPLIED WARRANTIES OF MERCHANTABILITY AND FITNESS FOR A PARTICULAR PURPOSE.

xEV Battery Pack (continued)

Prod	uct	1 or 2 Part	Color	Viscosity, cP	Density, g/cm ³	
ts	Sylgard [®] 170 Silicone Elastomer	2 part (1:1 mix ratio)	Black	Part A: 3,160 Part B: 1,110 Mixed: 2,135	Part A, Uncured: 1.37 Part B, Uncured: 1.37	
Encapsulants	Sylgard® 170 Fast Cure2 partBlackSilicone Elastomer(1:1 mix ratio)		Black	Part A: 3,436 Part B: 1,287 Mixed: 2,361	Part A, Uncured: 1.38 Part B, Uncured: 1.38	
	Sylgard [®] 567 Silicone Encapsulant	2 part (1:1 mix ratio)	Black	Part A: 2,060 Part B: 570	Uncured: 1.24	
Adhesive	<i>Dow Corning</i> [®] SE 9186 Clear or White Adhesive	1 part	Clear or white	64,000	Cured: 1.03	
Silicone Foam	<i>Dow Corning</i> ® 3-6548 Silicone RTV Foam ⁽²⁾	2 part	Black	Part A: 40,000-60,000 Part B: 50,000-75,000	Part A: 1.05-1.11 Part B: 1.05-1.11 Cured: 0.22-0.32	

 $^{(1)}$ Tack-free time is the time required for the product to develop a nontacky surface based on adhesion to a polyethylene film. $^{(2)}$ Silicone RTV foam for fire-resistant penetration seals.


Battery Management System (BMS)

Pro	duct	1 or 2 Part	Color	Viscosity, cP	Density, g/cm ³	
Conformal Coatings	Dow Corning® 3-1953 Conformal Coating	1 part	Translucent	350	Cured: 0.98	
	Dow Corning [®] 3-1965 Conformal Coating	1 part	Translucent	115	Cured: 0.99	
Cor	<i>Dow Corning</i> [®] 1-2577 Low VOC Conformal Coating	1 part	Transparent	1,050	Cured: 1.12	

⁽¹⁾Tack-free time is the time required for the product to develop a nontacky surface based on adhesion to a polyethylene film.

Cure, time/temp.	Lap Shear	Durometer	Tensile Strength, MPa	Elongation, %	Notes
24 hr/25°C 25 min/70°C 10 min/100°C	-	47 (Shore A)	-	-	Thermal conductivity: 0.48 W/m.K
0.2 hr/25°C	-	41 (Shore A)	-	-	Thermal conductivity: 0.4 W/m.K
180 min/70°C 120 min/100°C		40 (Shore A)	-	-	Thermal conductivity: 0.29 W/m.K
Room temperature cure when exposed to moisture in the air; tack-free time ⁽³⁾ @ 25°C: max 10 min	Glass: 360 psi, 2.5 MPa, 25 N/cm ²	20 (Shore A)	2.5	550	-
-	-	-	228,000 N/m², 33 psi	-	Compression deflection: • @ 20% compression: 35,900 N/m ² , 5.2 psi • @ 40% compression: 69,600 N/m ² , 10.1 psi • @ 60% compression: 146,000 N/m ² , 21.2 psi

Tack-Free Time ⁽¹⁾ , time/temp.	Nonvolatile Content (NVC), %	Durometer	Notes
8 min/25°C 0.5 min/60°C (15% RH)	99.4	34 (Shore A)	UL 94 V-0; MIL I-46058C Amend 7; IPC-CC-830B; UL 746E
6 min/25°C	-	33 (Shore A)	UL 94 V-0; MIL I-46058C Amend 7; IPC-CC-830 with Amendment 1
6 min/25°C 1.5 min/60°C (15% RH)	NVC – forced draft volatility: 33.6	85 (Shore A) 25 (Shore D)	UL 94 V-0; MIL I-46058C Amend 7; IPC-CC-830B; UL 746E



POWERTRAIN

Power Control Unit (PCU), Including Inverter, Converter, Etc.

n²/W 0 psi)
U DSD
²/W i)
ronics
i μm 5 μm 9 μm
Gap Filler
βμm 0 μm
) µm 0 µm

Lap Shear	Cure, time/temp.	Viscosity, cP	Density, g/cm ³	Durometer	CTE, ppm/K	Notes	
	Noncuring	102,118	Uncured: 3.5	-	-	-	
-	Noncuring	81,757	Uncured: 4.2	-	-	-	
-	Noncuring	116,000	Cured: 2.76	-	-	-	
In development: 1.8 W/m.K silicone gap filler material for automotive electronics							
-	120 min/25°C 20 min/50°C 10 min/80°C	Part A: 207,000 Part B: 193,000 Mixed: 217,000	2.9	55 (Shore 00)	-50 to 80°C: 95 -50 to 150°C: 123	-	
	Glass bead	option (180 micron) for D	<i>Now Corning</i> ® TC-4	525 Thermally Conductive	e Gap Filler		
-	120 min/25°C 10 min/80°C	Part A: 223,000 Part B: 216,000 Mixed: 217,000	Cured: 2.9	40 (Shore 00) 32 (Asker C)	-		
-	Noncuring	300,000	3.1	-	-	-	
			In development				
Al: 375 psi, 2.6 MPa, 260 N/cm ²	Heat cure (100°C or above)	Part A: 48,000 Part B: 43,000 Mixed: 59,000	Cured: 2.14	67 (Shore A)	-	-	
Al: 646 psi, 4.5 MPa, 445 N/cm ²	90 min/100°C 30 min/125°C 20 min/150°C	62,300	Uncured: 2.71	92 (Shore A)	125 ppm/°C	UL 94-V0	
Al: 435 psi, 3 MPa, 300 N/cm ²	60 min/130°C	Part A: 250,000 Part B: 200,000 Mixed: 220,000	-	92 (Shore A)	-	-	
Al: 381 psi, 2.63 MPa, 263 N/cm ² Cu: 416 psi, 2.87 MPa, 287 N/cm ²	30 min/125°C 10 min/150°C	Part A: 130,000 Part B: 118,000 Mixed: 125,000	Wet: 3	95 (Shore A [JIS Type A]) 45 (Shore D)	-50 to 200°C: 92	-	

¹Dow Corning developmental material. The composition, features, benefits and other properties are subject to change. The future availability of this product is not guaranteed. You are responsible to determine the suitability of the Product for your contemplated use. The Product is provided "AS IS" WITH ALL FAULTS, AND WITHOUT WARRANTY OF ANY KIND, EITHER EXPRESS OR IMPLIED, INCLUDING, BUT NOT LIMITED TO, THE IMPLIED WARRANTIES OF MERCHANTABILITY AND FITNESS FOR A PARTICULAR PURPOSE.

Power Control Unit (PCU), Including Inverter, Converter, Etc. (continued)

Prod		1 or 2 Part	Color	Viscosity, cP	Density, g/cm ³	Cure, time/temp.	
TTOU	Dow Corning® EA-7100 Adhesive ⁽¹⁾	1 part	Gray	360,000	Cured: 1.09	15 min/100°C	
	Dow Corning® EA-5151 QiC [™] Adhesive ^{(2)†}	1 part	-	60,000 @ 120°C	1.08	Room temperature cure when exposed to moisture in the air	
	Dow Corning [®] EA-6060 Adhesive [↑]		In develop	oment			
Adhesives	Dow Corning® 3-6265 Thixotropic Adhesive	1 part	Black	Low shear: 1,020,000 High shear: 235,000	Cured: 1.34	60 min/125°C 30 min/150°C	
	Dow Corning® 3-6265 HP Adhesive	1 part	Black	1,070 Pa-sec	Cured: 1.33	240 min/100°C 25 min/125°C 10 min/150°C	
	Dow Corning® 3-1598 HP Adhesive	1 part	Black	82,000	Cured: 1.31	180 min/100°C 30 min/125°C 15 min/150°C	
	Dow Corning® 866 Primerless Silicone Adhesive	1 part	Gray	48,000	Cured: 1.29	60 min/125°C 30 min/150°C	
	Dow Corning® 7091 Adhesive/Sealant ⁽³⁾	1 part	Black, white, gray	Extrusion rate: 185 g/min	1.4	Room temperature cure when exposed to moisture in the air; tack-free time ⁽⁴⁾ : 28 min	
	Dow Corning® 744 RTV Sealant	1 part	-	Extrusion rate: 184 g/min	Cured: 1.42	Room temperature cure; tack-free time ⁽⁴⁾ : 55 min	
	Dow Corning® EA-1236 Base and Catalyst Special Black Adhesive	2 part (base-to-catalyst mix ratio by weight: 100 to 14)	Base: White Catalyst: Black	180,000 @ 0.5 s ⁻¹ 160,000 @ 5 s ⁻¹	Base: 131 Catalyst: 1.05 Cured: 1.28	Room temperature cure; tack-free time ⁽⁴⁾ : 10 min	
Silicone Foam	Dow Corning® 3-8209 Silicone Foam(6)	2 part (1:1 mix ratio)	Part A: Dark gray Part B: Colorless	Part A: 11,000-17,000 Part B: 12,000-17,000	Part A: 1.07 Part B: 1.01 Density: 200-280 (cured @ 23°C and tested after 24 hr)	Room temperature cure when exposed to moisture in the air; tack-free time ⁽⁴⁾ @ 25°C: max 10 min	

⁽¹⁾Durable adhesion to a wide variety of substrates, including plastics, metals, cured silicones and other substrates (contact Dow Corning for details).

^(a)Used as formed-in-place gasket (FIPG) material. Mechanical properties: cured 7 days in air at 23°C (73°F) and 50% relative humidity. Extrusion rate measured using 3.18 mm diameter nozzle at 0.62 MPa. ^(a)Used as formed-in-place gasket (FIPG) material. Mechanical properties: cured 7 days in air at 23°C (73°F) and 50% relative humidity. Extrusion rate measured using 3.18 mm diameter nozzle at 0.62 MPa.

⁽⁵⁾Measured after 7-day cure at room temperature.

⁽⁶⁾Designed to be dispensed and cured directly on parts to form an integrated compression gasket.

ASSEMBLY (continued)

Product		1 or 2 Part	Color	Extrusion Rate, g/min	Density, g/cm ³	Cure, time/temp.	
CIPGS Ired-in-Place Gask	Dow Corning® RBL-9694-20P A & B Silicone Elastomer	2 part (1:1 mix ratio)	Part A: Black Part B: White	⁽¹⁾ Part A: 119 Part B: 282	1.17	165 sec/115°C, T90%	
	Silicone Elastomer	2 part (1:1 mix ratio)	Part A: Black Part B: White	⁽¹⁾ Part A: 75 Part B: 178	1.2	Part A: 46 sec/115°C, T90% Part B: 92 sec/115°C	
	Dow Corning® RBL-9694-45M Kit Silicone Elastomer	2 part (1:1 mix ratio)	Part A: Black Part B: White	⁽²⁾ Part A: 77 Part B: 98	1.2	34 sec/115°C, T90%	

⁽¹⁾Extrusion rate: 3.2 mm nozzle at 0.63 MPa. ⁽²⁾Extrusion rate: 90 psi, 1/8-inch orifice.

PCB PROTECTION

Pro	oduct	1 or 2 Part	Color	Viscosity, cP	Density, g/cm ³	
Conformal Coatings	Dow Corning® 3-1953 Conformal Coating	1 part	Translucent	350	Cured: 0.98	
	Dow Corning® 3-1965 Conformal Coating	1 part	Translucent	115	Cured: 0.99	
	Dow Corning® 1-2577 Low VOC Conformal Coating	1 part	Transparent	1,050	Cured: 1.12	

⁽¹⁾Tack-free time is the time required for the product to develop a nontacky surface based on adhesion to a polyethylene film.

Lap Shear	Durometer	Tensile Strength, MPa	Elongation, %	CTE, ppm/°C	Notes
Al: 350 psi, 2.4 MPa, 240 kg/cm ² PBT: 375 pcs, 2.6 MPa, 260 N/cm ²	43 (Shore A)	3.4	260	247	Durable adhesion to a wide variety of substrates
Polycarbonate lap shear adhesion: 1 day: 0.5 MPa 7 days: 1.7 MPa	55-57 (Shore A)	4.5-4.7	>900	-	Can be used with standard hot-melt dispensing equipment
	In de	evelopment			
Al: 611 psi	60 (Shore A)	4.8	165	275	UV indicator for inspection
Al: 825 psi, 5.7 MPa, 568 N/cm ²	68 (Shore A)	5.8	275	215	High tensile strength
Al: 712 psi, 4.97 MPa, 497 N/cm ²	57 (Shore A)	5.4	260	277	Able to flow, fill or self-level after dispensing
Al: 774.5 psi, 5.34 MPa, 534 N/cm ²	57 (Shore A)	6.4	210	350	High tensile strength
-	32 (Shore A)	2.5	680	-	FIPG ⁽³⁾
Al: 430 psi, 3 MPa, 296 N/cm ²	37 (Shore A)	2.7	590	-	Bonding large components to circuit boards
-	36 (Shore A) ⁽⁵⁾	2.2	300	-	Fast room-temperature cure
-	45 (Shore 00)				Compression set @ 50% compression, 22 hr @ 70°C: • Non-post-cured: 32% • Post-cured 1 hr @ 100°C: 4% • Stress-strain characteristics in compression, 50% compression: 74 KPa

¹Dow Corning developmental material. The composition, features, benefits and other properties are subject to change. The future availability of this product is not guaranteed. You are responsible to determine the suitability of the Product for your contemplated use. The Product is provided "AS IS" WITH ALL FAULTS, AND WITHOUT WARRANTY OF ANY KIND, EITHER EXPRESS OR IMPLIED, INCLUDING, BUT NOT LIMITED TO, THE IMPLIED WARRANTIES OF MERCHANTABILITY AND FITNESS FOR A PARTICULAR PURPOSE.

Durometer	Tensile Strength, MPa	Elongation @ Break, %	Modulus 100%, MPa	Tear Strength, kN/m	Compression Set @ -25%, %	Lap Shear Adhesion, MPa
21 (Shore A)	Die C, 5.9	925	0.39	Die B, 13	Compression for 22 hr @ 132°C: 36	Vinyl ester (10 min/150°C): 1.3
32 (Shore A)	Die C, 7.2	820	0.8	Die B, 14	Compression for 22 hr @ 177°C: 31	AI (10 min/150°C): 1.0
45 (Shore A)	Die C, 7.25	600	1.45	Die B, 45	Compression for 22 hr @ 177°C: 29	Al (10 min/150°C): 1.64 PA66 GF30 (10 min/150°C): 1.35

Tack-Free Time ⁽¹⁾ , time/temp.	Nonvolatile Content (NVC), %	Durometer	Notes
8 min/25°C 0.5 min/60°C (15% RH)	99.4	34 (Shore A)	UL 94 V-0; MIL I-46058C Amend 7; IPC-CC-830B; UL 746E
6 min/25°C	-	33 (Shore A)	UL 94 V-0; MIL I-46058C Amend 7; IPC-CC-830 with Amendment 1
6 min/25°C 1.5 min/60°C (15% RH)	NVC – forced draft volatility: 33.6	85 (Shore A) 25 (Shore D)	UL 94 V-0; MIL I-46058C Amend 7; IPC-CC-830B; UL 746E

Electric Motor

PROTECTION

Product		1 or 2 Part	Color	Thermal Conductivity, W/m.K	Thermal Resistance, °C/W	
luctive Its	Dow Corning® CN-8760 G Thermally Conductive Encapsulant2 part (1:1 mix ratio)Dark grade		Dark gray	0.67	-	
Thermally Conductive Encapsulants	Dow Corning® TC-4605 Thermally Conductive Encapsulant	2 part (1:1 mix ratio)	Gray	1	-	
Therm	Dow Corning® TC-4605 HLV Thermally Conductive Encapsulant	2 part (1:1 mix ratio)	Gray	1		

PROTECTION (continued)

	Product		1 or 2 Part	Color	Viscosity, cP	Density, g/cm ³	
Conformal Coatings		Dow Corning® 3-1953 Conformal Coating	1 part	Translucent	350	Cured: 0.98	
	Coatings	Dow Corning® 3-1965 Conformal Coating	1 part	Translucent	115	Cured: 0.99	
	Conformal	Dow Corning® 1-2577 Low VOC Conformal Coating	1 part	Transparent	1,050	Cured: 1.12	
	J	Dow Corning® LDC-2577D Dispersion Coating	1 part	Transparent	104	Cured: 1.0	

⁽¹⁾Tack-free time is the time required for the product to develop a nontacky surface based on adhesion to a polyethylene film.

CONTROL UNIT THERMAL MANAGEMENT

Product	1 or 2 Part	Color	Thermal Conductivity, W/m.K	Thermal Resistance, °C/W	
Lemand Conductive Encapsulant ^{(1)†}	2 part (1:1 mix ratio)	Gray	2.7	-	


⁽¹⁾Developmental product data.

Lap Shear	Cure, time/temp.	Viscosity, cP	Density, g/cm ³	Durometer	CTE, ppm/K	Notes
-	24 hr/25°C	Part A: 2,900 Part B: 3,200 Mixed: 3,200	Cured: 1.58	45 (Shore A)	-	UL 94 V-0; UL RTI rating: 150°C
Al: 110 psi	60 min/120°C	Part A: 3,100 Part B: 2,500 Mixed: 2,900	Cured: 1.67	30 (Shore A)	-	UL flammability @ 1.5 mm: 94 V-0
Anodized Al: 220 psi	60 min/120°C	Part A: 1,600 Part B: 1,400 Mixed: 1,900	Cured: 1.67	60 (Shore A)	-	UL flammability @ 1.5 mm: 94 V-0

Tack-Free Time ⁽¹⁾ , time/temp.	Nonvolatile Content (NVC), %	Durometer	Notes
8 min/25°C 0.5 min/60°C (15% RH)	99.4	34 (Shore A)	UL 94 V-0; MIL I-46058C Amend 7; IPC-CC-830B; UL 746E
6 min/25°C	-	33 (Shore A)	UL 94 V-0; MIL I-46058C Amend 7; IPC-CC-830 with Amendment 1
6 min/25°C 1.5 min/60°C (15% RH)	NVC – forced draft volatility: 33.6	85 (Shore A) 25 (Shore D)	UL 94 V-0; MIL I-46058C Amend 7; IPC-CC-830B; UL 746E
5 min/25°C 2 min/60°C (15% RH)	-	23 (Shore D)	-

Lap Shear	Cure, time/temp.	Viscosity, cP	Density, g/cm ³	Durometer	CTE, ppm/K	Notes
Al: 40.5 psi	23 min/60°C, T90% 13 min/80°C, T90% 5 min/100°C, T90%	Part A: 10,800 Part B: 9,960 Mixed: 10,640	2.926	63 (Shore A)		-

¹Dow Corning developmental material. The composition, features, benefits and other properties are subject to change. The future availability of this product is not guaranteed. You are responsible to determine the suitability of the Product for your contemplated use. The Product is provided "AS IS" WITH ALL FAULTS, AND WITHOUT WARRANTY OF ANY KIND, EITHER EXPRESS OR IMPLIED, INCLUDING, BUT NOT LIMITED TO, THE IMPLIED WARRANTIES OF MERCHANTABILITY AND FITNESS FOR A PARTICULAR PURPOSE.



On-Board Charger

Р	Product		1 or 2 Part	Color	Thermal Conductivity, W/m.K	Thermal Resistance, °C/W	
	ctive	<i>Dow Corning</i> [®] TC-4605 Thermally Conductive Encapsulant	2 part (1:1 mix ratio)	Gray	1	-	
Thermally Conductive Encapsulants	mally Condu Encapsulants	<i>Dow Corning</i> [®] TC-4605 HLV Thermally Conductive Encapsulant	2 part (1:1 mix ratio)	Gray	1	-	
	Theri	<i>Dow Corning</i> [®] TC-6020 Thermally Conductive Encapsulant ^{(1)†}	2 part (1:1 mix ratio)	Gray	2.7	-	

⁽¹⁾Developmental product data.

ASSEMBLY

Proc	luct	1 or 2 Part	Color	Viscosity, cP	Density, g/cm ³	Cure, time/temp.	
Adhesive	<i>Dow Corning</i> [®] EA-9189 H White RTV Adhesive	1 part	White	-	Cured: 1.68	Room temperature cure when exposed to moisture in the air; tack-free time ⁽¹⁾ @ 25°C: 2 min	

⁽¹⁾Tack-free time is the time required for the product to develop a nontacky surface based on adhesion to a polyethylene film.

PROTECTION

Proc	luct	1 or 2 Part	Color	Viscosity, cP	Density, g/cm ³	
	Dow Corning® 3-1953 Conformal Coating	1 part	Translucent	350	Cured: 0.98	
Conformal	Dow Corning® 3-1965 Conformal Coating	1 part	Translucent	115	Cured: 0.99	
	Dow Corning® 1-2577 Low VOC Conformal Coating	1 part	Transparent	1,050	Cured: 1.12	

⁽¹⁾Tack-free time is the time required for the product to develop a nontacky surface based on adhesion to a polyethylene film.

Lap Shear	Cure, time/temp.	Viscosity, cP	Density, g/cm ³	Durometer	CTE, ppm/K	Notes
Al: 110 psi	60 min/120°C	Part A: 3,100 Part B: 2,500 Mixed: 2,900	Cured: 1.67	30 (Shore A)	-	UL flammability @ 1.5 mm: 94 V-0
Anodized Al: 220 psi	60 min/120°C	Part A: 1,600 Part B: 1,400 Mixed: 1,900	Cured: 1.67	60 (Shore A)	-	UL flammability @ 1.5 mm: 94 V-0
Al: 0.5 psi	23 min/60°C, T90% 13 min/80°C, T90% 5 min/100°C, T90%	Part A: 10,800 Part B: 9,960 Mixed: 10,640	2.926	63 (Shore A)		

¹Dow Corning developmental material. The composition, features, benefits and other properties are subject to change. The future availability of this product is not guaranteed. You are responsible to determine the suitability of the Product for your contemplated use. The Product is provided "AS IS" WITH ALL FAULTS, AND WITHOUT WARRANTY OF ANY KIND, EITHER EXPRESS OR IMPLIED, INCLUDING, BUT NOT LIMITED TO, THE IMPLIED WARRANTIES OF MERCHANTABILITY AND FITNESS FOR A PARTICULAR PURPOSE.

Lap Shear	Durometer	Tensile Strength, MPa	Elongation, %	CTE, ppm/°C	Notes
Al: 327 psi, 2.2 MPa, 225 N/cm ² Cu: 343 psi, 2.3 MPa, 236 N/cm ² PC: 187 psi, 1.2 MPa, 128 N/cm ² FR4: 349 psi, 2.4 MPa, 240 N/cm ²	80 (Shore A)	3.9	32	-	Thermal conductivity: 0.88 W/m.K UL 94 V-0

Tack-Free Time ⁽¹⁾ , time/temp.	Nonvolatile Content (NVC), %	Durometer	Notes
8 min/25°C 0.5 min/60°C (15% RH)	99.4	34 (Shore A)	UL 94 V-0; MIL I-46058C Amend 7; IPC-CC-830B; UL 746E
6 min/25°C	-	33 (Shore A)	UL 94 V-0; MIL I-46058C Amend 7; IPC-CC-830 with Amendment 1
6 min/25°C 1.5 min/60°C (15% RH)	NVC – forced draft volatility: 33.6	85 (Shore A) 25 (Shore D)	UL 94 V-0; MIL I-46058C Amend 7 IPC-CC-830B; UL 746E

PTC Heater THERMAL MANAGEMENT AND ASSEMBLY

Ρ	rodu	ict	1 or 2 Part	Color	Thermal Conductivity, W/m.K	Thermal Resistance, °C/W	
Thermally Conductive Adhesives	Adhesives	Dow Corning® Q1-9226 Thermally Conductive Adhesive	2 part (1:1 mix ratio)	Gray	0.8	-	
	Conductive /	Dow Corning® SE 4402 Thermally Conductive Adhesive	1 part	Gray	0.9		
	Thermally	Dow Corning® TC-2035 Thermally Conductive Adhesive	2 part (1:1 mix ratio)	Part A: White Part B: Reddish brown	3.3	0.25 @ 50 μm 0.44 @ 100 μm	

Electric Compressor

Ρ	Product		1 or 2 Part	Color	Viscosity, cP	Density, g/cm ³	
Conformal Coatings	sgr	Dow Corning® 3-1953 Conformal Coating	1 part	Translucent	350	Cured: 0.98	
	formal Coatin	Dow Corning® 3-1965 Conformal Coating	1 part	Translucent	115	Cured: 0.99	
	Con	Dow Corning [®] 1-2577 Low VOC Conformal Coating	1 part	Transparent	1,050	Cured: 1.12	

⁽¹⁾Tack-free time is the time required for the product to develop a nontacky surface based on adhesion to a polyethylene film.

Sheath Heater **PROTECTION**

	Product		1 or 2 Part	Color	Viscosity, cP	Density, g/cm ³	
	Encapsulants	Sylgard® 170 Silicone Elastomer	2 part (1:1 mix ratio)	Black	Part A: 3,160 Part B: 1,110 Mixed: 2,135	Part A, Uncured: 1.37 Part B, Uncured: 1.37	
		Sylgard® 170 Fast Cure Silicone Elastomer	2 part (1:1 mix ratio)	Black	Part A: 3,436 Part B: 1,287 Mixed: 2,361	Part A, Uncured: 1.38 Part B, Uncured: 1.38	

Lap Shear	Cure, time/temp.	Viscosity, cP	Density, g/cm ³	Durometer	CTE, ppm/K	Notes
Al: 375 psi, 2.6 MPa, 260 N/cm ²	Heat cure (100°C or above)	Part A: 48,000 Part B: 43,000 Mixed: 59,000	Cured: 2.14	67 (Shore A)	-	-
Al: 530 psi, 3.65 MPa, 365 N/cm²	30 min/150°C	32,000	Cured: 2.2	75 (Shore A)	-	-
Al: 381 psi, 2.63 MPa, 263 N/cm ² Cu: 416 psi, 2.87 MPa, 287 N/cm ²	30 min/125°C 10 min/150°C	Part A: 130,000 Part B: 118,000 Mixed: 125,000	Wet: 3	95 (Shore A [JIS Type A]) 45 (Shore D)	-50 to 200°C: 92	-

Tack-Free Time ⁽¹⁾ , time/temp.	Nonvolatile Content (NVC), %	Durometer	Notes
8 min/25°C 0.5 min/60°C (15% RH)	99.4	34 (Shore A)	UL 94 V-0; MIL I-46058C Amend 7; IPC-CC-830B; UL 746E
6 min/25°C	-	33 (Shore A)	UL 94 V-0; MIL I-46058C Amend 7; IPC-CC-830 with Amendment 1
6 min/25°C 1.5 min/60°C (15% RH)	NVC – forced draft volatility: 33.6	85 (Shore A) 25 (Shore D)	UL 94 V-0; MIL I-46058C Amend 7; IPC-CC-830B; UL 746E

-11

Cure, time/temp.	Durometer	Notes	
24 hr/25°C 25 min/70°C 10 min/100°C	47 (Shore A)	Thermal conductivity: 0.48 W/m.K	
0.2 hr/25°C	41 (Shore A)	Thermal conductivity: 0.4 W/m.K	

IMAGINE

The Value of Materials Innovation, Expertise and Support from Dow Corning

Established specifically to explore and develop the potential of silicones, Dow Corning Corporation has grown to be a global leader in silicones, silicon-based technology and innovation. We bring you:

- More than 65 years of success in game-changing materials innovation for the world's transportation industry
- Specific expertise in the development of performanceenhancing and enabling technologies for automotive electronics
- Decades of experience in the development and application of silicone-based thermal management materials

To help make electric vehicles a high-performing, cost-effective transportation alternative, Dow Corning is investing in new solutions for the design and assembly of xEV electronics. And we are looking for opportunities to collaborate with battery cell makers, system designers, assemblers, tier suppliers and vehicle OEMs to improve the efficiency and reliability of next-generation battery packs and systems.





How Can We Help You Today?

Tell us about your performance, design and manufacturing challenges. Let us put our silicon-based materials expertise, application knowledge and processing experience to work for you.

For more information about our materials and capabilities, visit **dowcorning.com/electronics**.

To discuss how we could work together to meet your specific needs, email **electronics@dowcorning.com** or go to **dowcorning.com/ContactUs** for a contact close to your location. Dow Corning has customer service teams, science and technology centers, application support teams, sales offices, and manufacturing sites around the globe.

DOW CORNING

We help you invent the future.[™] Photos: Cover - AV25144, AV21746, AV14432, AV24480, AV02725, AV19774, AV23291; Page 2 - AV19865, AV19770, AV19773, AV19774, AV19886; Page 3 - AV19517, AV19772, AV25163, AV25162, AV17988; Page 4 - AV21053, AV03138, AV02725; Page 5 - AV23291, AV23289, AV17143; Page 9 - AV19517; Page 10 - AV19773; Page 15 - AV19774; Page 19 -AV25163; Page 20 - AV11275, AV15963, AV22913, AV18609

HANDLING PRECAUTIONS

PRODUCT SAFETY INFORMATION REQUIRED FOR SAFE USE IS NOT INCLUDED IN THIS DOCUMENT. BEFORE HANDLING, READ PRODUCT AND MATERIAL SAFETY DATA SHEETS AND CONTAINER LABELS FOR SAFE USE, PHYSICAL AND HEALTH HAZARD INFORMATION. THE MATERIAL SAFETY DATA SHEET IS AVAILABLE ON THE DOW CORNING WEBSITE AT DOWCORNING, COM, OR FROM YOUR DOW CORNING SALES APPLICATION ENGINEER, OR DISTRIBUTOR, OR BY CALLING DOW CORNING CUSTOMER SERVICE.

LIMITED WARRANTY INFORMATION - PLEASE READ CAREFULLY

The information contained herein is offered in good faith and is believed to be accurate. However, because conditions and methods of use of our products are beyond our control, this information should not be used in substitution for customers' tests to ensure that our products are safe, effective and fully satisfactory for the intended end use. Suggestions of use shall not be taken as inducements to infringe any patent.

Dow Corning's sole warranty is that our products will meet the sales specifications in effect at the time of shipment.

Your exclusive remedy for breach of such warranty is limited to refund of purchase price or replacement of any product shown to be other than as warranted.

TO THE FULLEST EXTENT PERMITTED BY APPLICABLE LAW, DOW CORNING SPECIFICALLY DISCLAIMS ANY OTHER EXPRESS OR IMPLIED WARRANTY OF FITNESS FOR A PARTIC-ULAR PURPOSE OR MERCHANTABILITY.

DOW CORNING DISCLAIMS LIABILITY FOR ANY INCIDENTAL OR CONSEQUENTIAL DAMAGES.

Dow Corning and Sylgard are registered trademark of Dow Corning Corporation.

We help you invent the future, Thermal Radical Cure and QiC are trademarks of Dow Corning Corporation.

©2016 Dow Corning Corporation. All rights reserved.